T8 LED TUBE Series - Integrated

V Shape with Surface mounted LED, ENERGY EFFICIENT



T8 LED Tube V shape - Integrated

(Surface mounted LED, Traic Dimmable)

- **DLC/ETL Certificates**
- Integrated (Built-in) LED tube with 270° V-shape design
- Traic Dimmable or NOT
- Easy for installation
- Environmentally friendly without mercury
- 5 Years Warranty, Rated for 50,000 hours





















Product Specification

Input Voltage	AC120V Traic Dimmable AC100-277 Non-dimmable	THD	<20%	
PF	>0.9	Material	Aluminum+PC	
CRI	>80	Operation Temperature	-30°C to 65°C	
ССТ	3000K-6500K	Environment	Dry, Damp	
Base Type	Easy Link	Rated Lifetime	50,000 hours	
Viewing Angle	270°	Certification	DLC ETL CE RoHS	


Product Dimension



Length	4FT	8FT		
A (inch)	47.44 inch	93.50 inch		
B (inch)	1.38 inch	1.30 inch		
C (inch)	1.38 inch	1.30 inch		



Product Structure




✓ Strict Quality Control System ---- Each tubes must be 100% inspected before delivery

Every led tube passes High temperature testing; High-Low Input testing; switch testing; pressure testing; electric leakage testing; lightning stroke testing and aging testing for 6 hours.



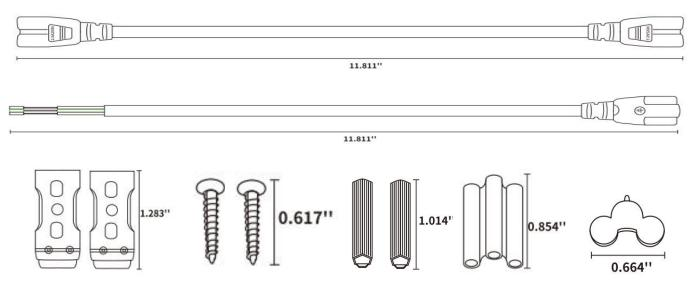




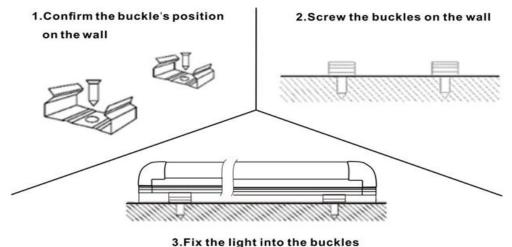


Installation Instructions

1. Standard accessories included as

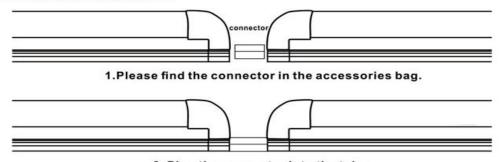


2. Installation instruction:



on ix the light into the buok

Connection Installation



2. Plug the connector into the tube.


www.zohnson-led.com Contact: sales@zohnson.com


T8 LED TUBE Series - Integrated

V Shape with Surface mounted LED, ENERGY EFFICIENT



3. Packing:









Dimension	PCS/CTN	One Carton Size / mm	One Carton Size / inch	G.W / one CTN	
1.2m / 4FT	50	1260x430x250 mm	49.60x16.93x9.84 inch	42.33 lbs	
2.4m / 8FT	20	2440x220x210 mm	96.06x8.66x8.27 inch	33.07 lbs	
4FT with Pallet	Dimension: 126*126*190cm		3*7 layers=21 cartons*50 pcs/carton=1050 pcs		
8FT with Pallet	Dimension: 244*110*136cm		5*6 layers=30 cartons*20 pcs/carton=600 pcs		



Thick Carton



Paperboard on the top



Good Package



Order Details

Item No.	Watt	Lumen (lm)	Base	Length	ETL	DLC
ZS-T8-22P4FT-INT2(xxxxK) -XX	22W	2860	Easy Link	4FT	Yes	Yes
ZS-T8-30P4FT-INT2(xxxxK) -XX	30W	3900	Easy Link	4FT	Yes	Yes
ZS-T8-45P8FT-INT2(xxxxK) -XX	45W	5850	Easy Link	8FT	Yes	Yes
ZS-T8-60P8FT-INT2(xxxxK) -XX	60W	7800	Easy Link	8FT	Yes	Yes

^{*}Not all product variations listed on this page are DLC qualified. Visit www.designlights.org/search to confirm qualification For Application:

First "xxxK" stands for different CCT, can be 3000K, 3500K, 4000K, 4500K, 5000K, 5700K, 6000K, 6500K; Second "X" can be F, C, S (F=FROST, C=CLEAR, S=STRIPY), stands for different lens.

Third "X" can be T, L.

30w 45w DLC rate as Direct Linear Ambient Luminaires, T means Traic Dimmable, DLC rate as Low Bay, L means Traic Dimmable, 60W T means DLC rate as Direct Linear Ambient Luminaires or Low bay.

Applications







Auto showroom, parking lot in Netherlands 荷兰汽车展厅,地下停车场

For more information, please contact:

Name:

Tel:

Email:

Wechat:

T8 LED TUBE Series - Integrated







- Please read the product specification carefully first to confirm that the working environment is in line with the condition on the specification before it is used.
- Please confirm the input voltage and frequency before use.
- The light must be installed by professional personnel.
- If the power cord and case of the products are damaged, it will be regarded as disqualified product and should not be used.
- Dangerous high voltage. Non professional personnel should not repair.
- If external soft cable or wire of the product is damaged, the wire should be replaced by manufacturer or service agent or personnel with similar qualification to avoid danger.

ZOHNSON LTDwww.zohnson-led.com